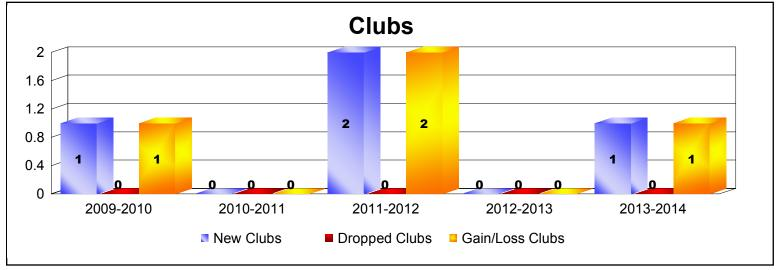
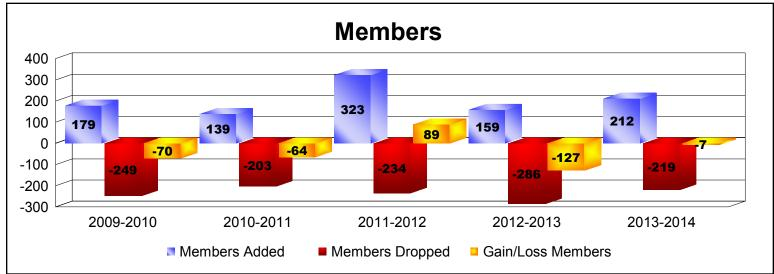
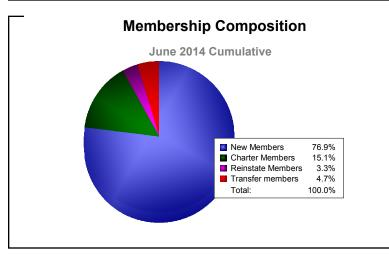
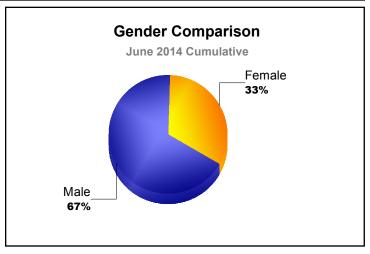
District 18 I As of June 2014 Cumulative

Year	New Clubs	Dropped Clubs	Gain/ Loss Clubs	New Members	Charter Members	Reinstate Members	Transfer Members	Total Member Added	Total Members Dropped	Gain/ Loss Members
2009-2010	1	0	1	126	30	13	10	179	-249	-70
2010-2011	0	0	0	122	0	7	10	139	-203	-64
2011-2012	2	0	2	158	143	11	11	323	-234	89
2012-2013	0	0	0	126	0	20	13	159	-286	-127
2013-2014	1	0	1	163	32	7	10	212	-219	-7
Average	1	0	1	139	41	12	11	202	-238	-36









MBR0065 Page 1 of 1 9/2/2014 12:31:37PM